

# Strategic Plan Development: DATA RETREAT





# Welcome & Introduction

Part of





# **Goal for Today**

### Analyze district data to identify current state of the district: strengths, weaknesses, opportunities, and threats



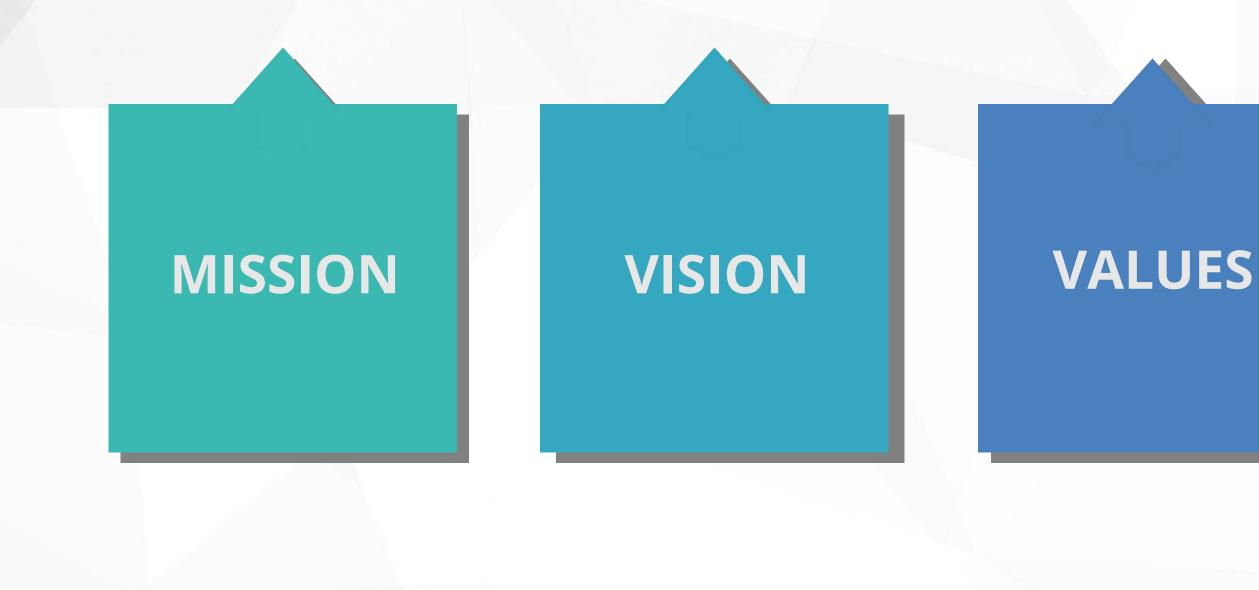
Analyze stakeholder perceptions of the district



Examine current district data: Student Success, Climate & Culture, and Finance, Facilities, and Technology

Build a SWOT Analysis identifying most critical strengths, weaknesses, opportunities, and threats

### **Continuous Improvement** Foundations



### **GOALS**



# **CEC's Strategic Planning Process**

Elevating District Performance: A Strategic Framework for Success





# Activity 1:

### Reflection - My Perceptions

<b>ACTIVITY 1A</b> Our Perceptions		
OUR PERC	EPTIONS	
What are we MOST PROUD about?	What are our GREATEST CHALLENGES?	



### ONE Idea per Post-It!



# Activity 1: Introductions & Aspirations At your tables, please introduce yourselves by sharing:

Your name, role, and number of years in the district

What about the district makes you the most **PROUD**?

What are the districts greatest **CHALLENGES**?



# Activity 1: Introductions & Aspirations

Your name, role, and number of years in the district

What about the district makes you the most **PROUD**?

What are the districts greatest CHALLENGES?

#### ADD YOUR TABLE NUMBER AT THE TOP!

#### **OUR PERCEPTIONS**



Learning & Working Environment

**Family/Community** Engagement

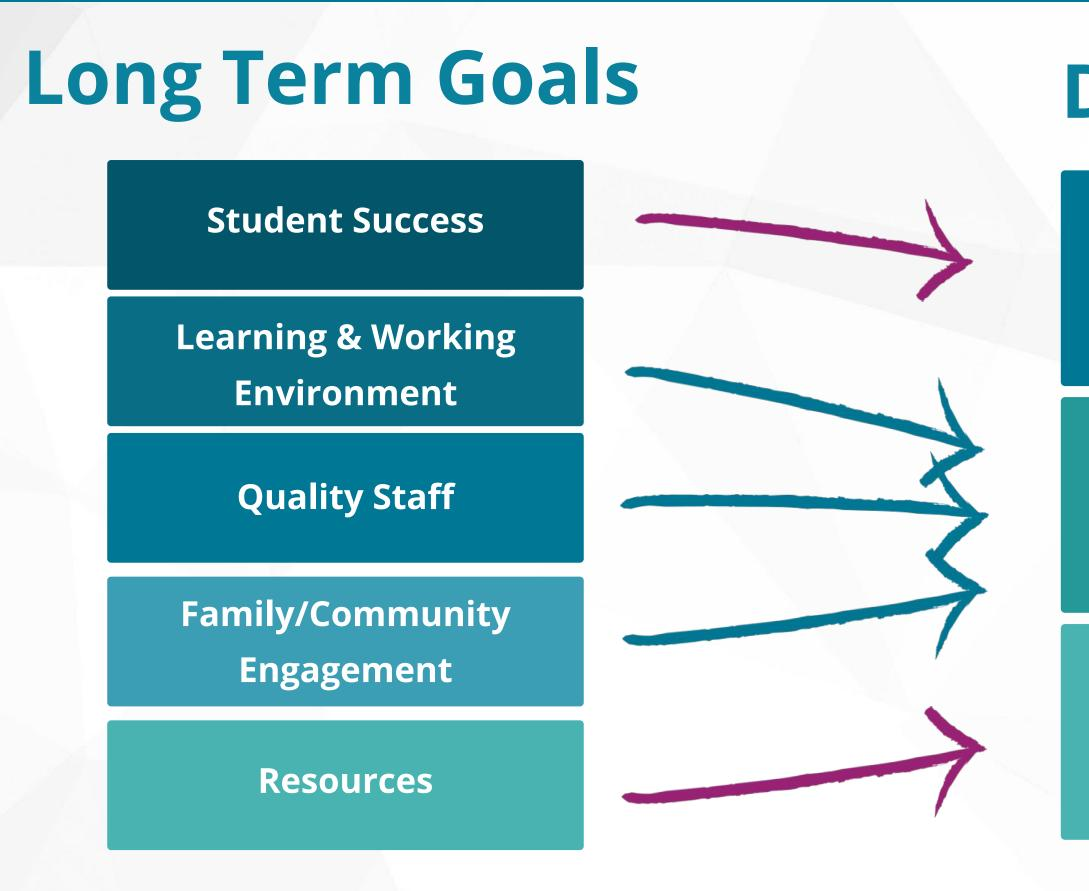
# **District-Level** Long Term Goals

### **Student Success**

**Quality Staff** 

Resources

# **DATA ANALYSIS**



### **District Reports**

### **Student Achievement** and Growth

### **Climate and Culture**

Finance, Facilities, and Technology



# Activity 2: District Data Reports

Student Achievement and Growth

### **Climate and Culture**

Finance, Facilities, and Technology





# **Activity 2: District Data Reports**

**Student Achievement** and Growth

### **Climate and Culture**

Finance, Facilities, and Technology

20 min. presentations

• 5-10 min Q&A, if needed

• 5 min. break between to process, note key takeaways



# **Activity 3:** District Data Analysis

### **TASK ONE**

Reflect on the presentations and document in your handout any strengths or opportunities for improvement on the <u>page 7</u> in your handout.

Document the key points on post-its - <u>one per post-it</u>.

Discuss your post-its for each presentation and add consensus items to your chart paper.



### TASK TWO

Reports	<u>Going Well</u> : Needs to be Celebrated	<u>Could Be Better</u> : Possible Opportunity for Improvement
Student Success		
limate & Culture		
Finance, acilities, & echnology		

#### ADD YOUR TABLE NUMBER AT THE TOP!

# **Activity 4:** SWOT Analysis

#### **STRENGTHS**

5

What are our most significant academic achievements or strengths?

#### WEAKNESSES

What are the primary challenges or obstacles to student success?

#### **OPPORTUNITIES**

What are the most promising opportunities for growth and improvement?

#### THREATS

What are the most significant external threats to our school's success?



### **INDIVIDUAL REFLECTION**

Your Perceptions Others' Perceptions

Document your **TOP FIVE** (*for each*) **S**trengths, Weaknesses, **O**pportunities, and **T**hreats on post-its (**One idea per post-it!**)



### District Reports



### **Activity 4:** SWOT Analysis

### **TEAM DISCUSSION & CONSENSUS**

Review the top five for each category Find commonalities, prioritize, and come to consensus

Start with Threats, move to Strengths,




Record your list on your SWOT chart

#### ADD YOUR TABLE NUMBER AT THE TOP!



### **Activity 4:** SWOT Analysis

Galery Walk as a Team





# NEXT STEPS

# **Strategic Plan** Website

Our progress will be thoroughly documented and made accessible to team members and stakeholders throughout the process.

#### **DATA RETREAT**



AGENDA

Click on the icon above to view the agenda for the Orientation Meeting on August 20th



SELECTED ARTICLES Click on the icon above to view the three articles assigned for the orientation meeting.





#### TABLE ASSIGNMENTS

Click on the icon above to view table & article assignments for the orientation meeting.



#### PARTICIPANT HANDOUT

Click on the icon above to view the participant handout for the orientation meeting

# NEXT STEPS

# Stakeholder **Feedback Data**

Stakeholders will be surveyed on each deliverable developed by this team:

- Did we get it right?
- What would you add, remove, edit?







# NEXT STEPS

# Next Meeting Date

# Saturday, March 22 8:30 am - 2:30 pm







# Catalyst for Educational Change

www.cecweb.com



